WJEC Chemistry A-level

OA3.2: Amino Acids, Peptides and Proteins

Practice Questions

England Specification

Read the passage below and then answer the questions in the spaces provided.

Tastes in food

The sensation of taste can be categorized into five basic tastes: sweet, bitter, sour, salty and umami. Humans receive tastes through sensory organs called taste buds concentrated on the top of the tongue. Pungency also helps us to describe the tastes that we encounter in food. Some of these tastes are described below.

5 Sweetness

10

15

20

One theory in the 1960s proposed that to be sweet, a compound must contain a hydrogen bond donor (AH) and a hydrogen bond accepter (B).

Human taste buds are much more sensitive to synthetic sweeteners than to naturally-occurring sugars. For example, aspartame is 200 times sweeter than sucrose.

O H H O H H H

$$C - C - C - C - N - C - C$$
 $C = O$
 C

Umami

Umami is a Japanese word meaning 'good flavour' or 'good taste' and is described as a savoury or meaty taste. Monosodium glutamate (MSG), the monosodium salt of glutamic acid, was developed as a food additive in 1908 by a Japanese scientist and produces a strong umami taste.

Other foods that have always been popular as flavourings are now known to be rich in umami substances. These include seaweeds, fish, mushrooms and tomatoes.

Like other basic tastes, MSG improves pleasantness only in the right concentration. An excess of MSG quickly ruins the taste of a dish e.g. in clear soup the 'pleasantness score' rapidly falls with 1 g or more of MSG per 100 cm³.

Pungency

25

One group of compounds that produce a sensation of pungency or heat contain an aromatic ring system carrying two oxygen atoms. This seems to be the key structure responsible for their interaction with the taste buds. Two examples are shown below.

$$H_3C$$
 $CH - CH = CH - (CH_2)_4 - C - N - CH_2 - OH$

capsaicin (chilli peppers)

gingerol (ginger)

- End of passage -

(a)	Describe what is meant b	v h	vdrogen	bonding.	using an	example of	vour	choice
١	<u> </u>	Boodingo Wilat lo Illoant B	у	yarogori	borranig,	acing an	OMMINIPIO OI	y O G I	0110100

[3] QWC [1]

Physics.	AndMa	thsTu	tor co	٦m

(b) Aspartame (line 10) is a methyl ester of a dipeptide formed from two α-amino acids. The structure of one of the acids is as shown below.

Draw the structure of the other \alpha-amino acid.

[1]

(c) Glutamic acid (*line 16*) is amphoteric. Explain the meaning of the term *amphoteric* and why glutamic acid exhibits amphoteric behaviour.

[2]

(d) Draw the skeletal formula of glutamic acid.

[1]

glutamic acid

	(Total 14)
Observation	
Reagent(s)	
(g) Giving the reagent(s) and an observation, state a gingerol but not with capsaicin.	chemical test that gives a positive result with
Observation	
Reagent(s)	
(f) Giving the reagent(s) and an observation, state a both capsaicin and gingerol (lines 26-27).	chemical test that gives a positive result with [2]
	Minimum concentration = mol dm-³
	[2]
(e) Calculate the minimum concentration of MSG, in its 'pleasantness score' rapidly fall (lines 20-21).	

- 2. (a) From the information given, draw the displayed formula of each compound. In parts (i)-(iii) the compounds consist of molecules that have **three** carbon In part (iv) the compound has **four** carbon atoms.
- (i) A compound that is oxidised to a ketone

[1]

(ii) A neutral sweet-smelling compound

[1]

(iii) An α -amino acid

[1]

(iv) A hydrocarbon that exhibits E-Z isomerism

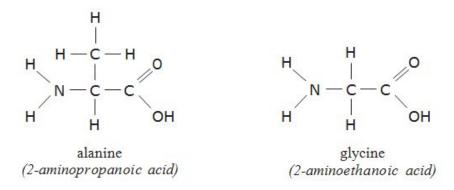
[1]

(b) The active compound in Ventolin® inhalers used by asthma sufferers is salbutamol, which shows optical isomerism.

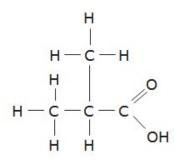
salbutamol

1 [1]
a [1]
l 2]
_
_
_
_
1]
4]
_
_
4)

- 3. Proteins and polypeptides are natural polyamides built up from α -amino acids.
 - (a) Two naturally-occurring α-amino acids are alanine and glycine.



(i) Alanine (2-aminopropanoic acid) has a melting temperature of 258 °C whereas the similar compound 2-methylpropanoic acid melts at -46 °C.



2-methylpropanoic acid

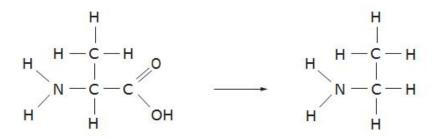
Explain why the value for alanine is a acid.					S SO :	so much higher than that of 2-methylpropanoic [2]									

(ii) Draw the **two** possible dipeptides that can form when one molecule of glycine combines with one molecule of alanine.

[2]

[1]
[1]
[3]
[

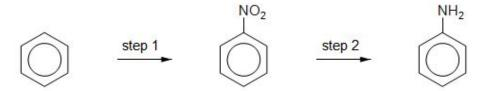
(d) Amino acids can be converted to amines in a one-step process, as shown below.



Name the reagent required for this reaction.

Total [10]

- This question focuses on molecules that contain the —NH₂ group.
 - (a) Phenylamine and propylamine are both bases, with phenylamine being a weaker base than propylamine.
 - (i) Explain why both propylamine and phenylamine can act as bases. [2]
 - (ii) Give a reason why phenylamine is a weaker base than propylamine. [2]
 - (iii) Phenylamine can be prepared from benzene in a two-step process.



- Step 1 uses a mixture of concentrated nitric and sulfuric acids to produce NO₂⁺ during the reaction. Draw the mechanism of the reaction between NO ⁺₂ and benzene.
 [3]
- II. During step 1, some dinitrobenzene is produced. Suggest a method of separating the different compounds in the product mixture. [1]
- III. Give the reagent(s) required to produce phenylamine from nitrobenzene in step 2. [2]

- (b) 1,6-diaminohexane is used to make Nylon-6,6, which is a polyamide.
- (i) Draw the **skeletal** formula for the molecule that would be combined with 1,6-diaminohexane to make Nylon-6,6

[1]

(ii) Nylon is an example of a condensation polymer. Give **two** differences between condensation polymerisation and addition polymerisation.

[2]

- (c) Amino acids contain both NH₂ and COOH groups, such as in the molecule below.

alanine (2-aminopropanoic acid)

(i) Alanine dissolves in strong acid. Draw the carbon-containing species that would be present in this solution.

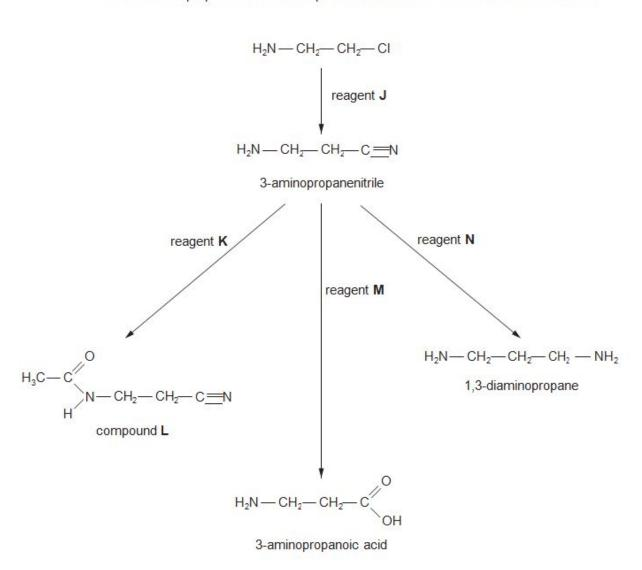
(ii) When two molecules of alanine react together they make a dipeptide. Draw the structure of this dipeptide, circling the peptide link.
[2]
(iii) Alanine has a melting temperature of 258 °C. This is much higher than compounds with molecules of a similar size such as butanoic acid, which has a melting temperature of -8 °C. Explain why the melting temperatures of these two compounds are so different.
[2]
(iv) Alanine can undergo decarboxylation. Give the reagent(s) required for this reaction and identify the organic product formed.
[2]
(Total 20)

5.

(a) Seeds of the sweet pea plant contain 3-aminopropanenitrile.

$$H_2N - CH_2 - CH_2 - C = N$$

One method of preparation of this compound and some of its reactions are outlined below.



(i) State the name of reagent **J**.

(ii) Give the displayed formula of reagent ${\bf K}$ that is used to produce compound ${\bf L}$ from 3-aminopropanenitrile.	
	[1]
(iii) State the name of reagent M , which is used in aqueous solution.	
	[1]
(iv) Although 3-aminopropanoic acid is not an α -amino acid, it exists as a zwitterion in a sim to an a-amino acid.	ilar way
Give the displayed formula of the zwitterion form of 3-aminopropanoic acid.	
	[1]

(v)	3-Aminopropanoic acid and compound X are isomers of formula C ₃ H ₇ NO ₂ . However, only compound X produces a silver mirror when reacted with Tollens' reagent. Suggest a displayed formula for compound X . [1]
(vi) S	State the formula of reagent N .
	[1]
(vii) S	State why amines such as 1,3-diaminopropane are able to act as bases.
	[1]
(b)	Care has to be taken when collecting fungi for consumption as many of them contain poisonous compounds. An Asian mushroom contains a very toxic compound G . Some information about compound G is given below.
	It is an alicyclic compound (a ring compound of carbon atoms that is not aromatic)
	 Its empirical formula is C₂H₂O
	It is an unsaturated compound
	It contains one carboxylic acid group, whose carbon atom is not part of the ring

- · All the oxygen atoms present are in the carboxylic acid group
- . The proton NMR spectrum shows 3 peaks whose relative peak areas are 1:1:2

Answer the questions below, which lead you through the information to help you find the displayed formula for compound **G**.

(i) Give the molecular formula for compound **G**.

structure

(ii) Since one of the carbon atoms present is not part of the ring structure, the number of carbon atoms in the ring is	
[1	1]
(iii)Compound G is an unsaturated compound and therefore the ring must contain the functional group	
[1]
(iv) The peak areas in the NMR spectrum are 1:1:2. The carboxylic acid group proton is responsible for a peak area 1.	;
The remaining peak area ratio 1:2 suggests that	
[7	1] _
	_
(v) Use the information from parts (i) to (iv) to suggest the displayed formula for compound G .	1]
(Total 12	2)

6. (a) Cathinone, C₉H₁₁NO, is a naturally-occurring psycho-active drug.

(i) Explain why this molecule can act as a base.

 You are provided with some information about an isomer of cathinone, compound L.

It contains a peptide linkage.

 It can be hydrolysed by aqueous sodium hydroxide giving primary aromatic amine M as one of the products.

Primary aromatic amine M reacts with nitric(III) acid (nitrous acid) to give
a phenol with the molecular formula C₇H_gO.

Use all this information to suggest a structural formula for compound L, giving your reasons throughout.

[6]

OWC [11]

(b) Proline is a cyclic α-amino acid. In an aqueous solution of pH 6.3, proline exists largely as its zwitterion form.

(i) Write the structural formula of proline in its non-zwitterion form.

[1]

[1]

(ii) Proline forms two different dipeptides when it reacts with aminoethanoic acid. Give the structural formula of **one** of these dipeptides.

(c) (i) (Chloromethyl)benzene, C₆H₅CH₂Cl, reacts with chlorine in the presence of a catalyst to produce a mixture of isomers, one of which is 1-(chloromethyl)-4chlorobenzene.

The mechanism of this electrophilic substitution reaction is similar to the reaction of benzene with chlorine. Give the mechanism for the reaction to produce the 4-isomer.

Your mechanism should show any necessary polarisation, curly arrows, the structure of the intermediate and how the catalyst is regenerated so that it can be used again.

 (ii) A student made (4-chlorophenyl)methanol by refluxing 1-(chloromethyl)-4chlorobenzene (shown in (i)) with aqueous sodium hydroxide. He obtained a 72% yield.

[4]

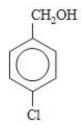
He wrote an outline of his method as follows.

- Place 0.1 mol of the chloro-compound in a flask and add some sodium hydroxide solution of concentration 2 mol dm-3.
- Reflux this mixture using an electrical heater.

Suggest **two** other details that you would need to know before you could test the reliability and validity of his method.

[2]

(iii) Explain why the product of the reaction in (ii) is (4-chlorophenyl)methanol and not (4-hydroxyphenyl)methanol.
[2]



CH₂OH

OH OH

(4-chlorophenyl)methanol

(4-hydroxyphenyl)methanol

(iv) (4-Chlorophenyl)methanol was oxidised to give (4-chlorophenyl)methanal.



The mass spectrum of the product of this reaction showed traces of another compound with molecular ions, m/z, of 156 and 158 in a ratio of 3:1.

Suggest a structural formula for this compound and state why it has these two molecular ions.

Total [20]